



WORLDWIDE PATENT



A REVOLUTIONARY DESIGN

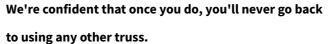
Introducing the TPM Truss Series by SIXTY82 - the most revolutionary aluminum truss on the market! Our team at SIXTY82 has spent countless hours researching and developing the perfect aluminum truss, and we are thrilled to finally unveil the TPM Truss Series.

What sets our truss apart from all others is its strength.

We've designed it to be up to 25% stronger, ensuring that your structures will be able to withstand even the most demanding conditions.

And our truss is more than just strong - it's also versatile. It can be used for a wide range of applications, from small events and exhibitions to large-scale concerts and festivals. And with its sleek, modern design, it will add a touch of sophistication to any setting.

Don't just take our word for it - try the TPM Truss Series for yourself and experience the difference. We're confident that once you do, you'll never go back





UP TO 25% STRONGER **BOUNCE AND SMASH PROOF PERFECT FIT 100% INTERCHANGEABLE** EASY TO PLACE LIGHTING FIXTURES **BECAUSE OF END FRAMES**



REDESIGNING THE STANDARD

At Sixty82 we have set our self the challenge to re-invent the most used truss type, the M29 Series. The goal was to create an evolution on the standard truss, with beneficial properties over the current M29 Series, while remaining fully interchangeable with the current series.

To achieve these unique properties, we have put countless hours in researching the best solutions. There have been two main innovations to achieve the improved properties.

Re-designed diagonal braces

The improved design of the diagonal braces helps to increase the strength and stability of the truss system. By optimizing the shape and dimensions, the diagonal braces are able to provide better support and withstand higher forces. This helps to improve

> the overall strength and performance of the truss, making it more effective at supporting heavy loads.




Extruded end frame

The use of the extruded end frame contributes to the improved strength and performance of the truss system. By using extruded end frames, the TPM Truss is able to withstand more load without deforming or failing.

In addition to the improved strength, the TPM Truss Series is 100% square and has a perfect fit. This is because the extruded end frames are more precise and uniform in shape, which allows them to more easily and securely attach to other truss components. This can help to improve the stability and strength of the overall truss system, and reduce the risk of failure due to poor connections.

Finally, the removal of the end diagonal allows the inside of the truss to be used for storage and makes it very easy to place uplighters in the truss without the end diagonals interfering.





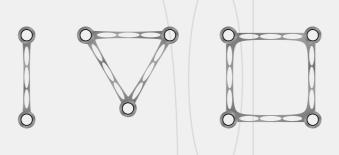


BUT IT'S MORE THAN JUST ROBOTIZING

At our company, we have gone above and beyond to optimize the production of our TPM truss. Instead of simply robotizing the existing design, as many others do, we have taken a holistic approach to improving our production process. We have not only implemented advanced robotics technology, but we have also adapted the design of the truss to fit the robotized production process as perfectly as possible.

This unique approach has allowed us to achieve maximum output and produce a top-quality product. Our commitment to innovation and optimization has helped us offer some of the shortest lead times in the market, making us a reliable and efficient choice for our customers. We have a team of highly skilled professionals in-house who have the knowledge and expertise to design and maintain both the truss and the robot installation, ensuring that we are always producing the best possible product.

MAXIMUM OUTPUT AND PRODUCE A TOP-QUALITY PRODUCT



TPM SPIGOT

An additional key improvement we have made to our TPM truss sytem is the change in alloy for the truss spigots.

By switching to a stronger alloy, we have been able to increase the strength of the truss.

The new spigot is easily distinguishable from the old spigot because of the changed recessed identification line.

These new spigots, along with other

optimizations in our production process, have allowed us to offer a product that is up to 25% stronger and more reliable than ever before.



202058 Spigot Model TPM03 202059 Spigot TPM04 M8 Thread

INTERCHANGEABLE

With 100% backwards interchangeability, the TPM truss can be seamlessly integrated into any M29 series setup without any problems. In cases where both truss types are used, customers can simply use the loading tables of the M29 truss for safe and reliable operation.

This backwards interchangeability means that our customers can enjoy all the benefits of the new TPM truss without having to worry about compatibility issues. It's the perfect solution for anyone looking to expand their M29 series and take advantage of the latest innovations in truss technology.

SEAMLESSLY
INTEGRATED INTO
ANY M29 SERIES



Length Square □



((RFID))

SQUARE - TPM 29 S				
Code	Length			
128501	21 cm			
128502	25 cm			
128503	29 cm			
128504	50 cm			
128505	71 cm			
128515	75 cm			
128506	100 cm			
128507	150 cm			
128508	200 cm			

250 cm

300 cm

400 cm

128509

128510

128512

LOAD TABLE TPM29S

A A	= = =		= v = v =	<u> </u>	= y = y = y =		= y = y = y = y =	<u> </u>	******	
Span	CPL	Deflection	2 x load	Deflection	3 x load	Deflection	4 x load	Deflection	UDL	Deflection
m	kg	mm	kg	mm	kg	mm	kg	mm	kg/m	mm
2.0	2455.0	3	1227.5	4	818.3	4	613.7	4	1227.5	4
4.0	1399.4	13	972.3	17	779.7	16	610.9	17	610.9	17
6.0	985.9	30	695.2	38	526.7	35	419.7	38	377.0	37
8.0	755.7	53	541.1	68	397.4	63	320.2	68	209.5	66
10.0	607.9	83	440.0	106	316.5	98	256.8	106	132.0	103
12.0	504.2	119	368.0	152	260.6	141	212.7	152	89.9	149
14.0	426.7	162	313.8	207	219.4	192	179.8	207	64.5	202
16.0	366.2	212	271.1	270	187.6	251	154.3	270	48.1	264
20.0	276.5	330	207.5	422	140.8	392	116.6	422	28.7	413

E CANTILEVER LOAD

		_	******	
Span	1 x Load	Deflection	UDL	Deflection
m	kg	mm	kg/m	mm
0.5	1231.8	1	2460.8	0.01
1.0	1230.4	12	1227.5	0.09
1.5	880.0	43	816.4	0.30
2.0	698.0	10.8	610.9	0.71
2.5	577.2	21.9	410.9	1.17
3.0	491.0	38.7	290.3	1.73
3.5	426.3	62.4	219.3	2.43
4.0	375.8	94	171.2	3.27

MULTIPLE SUPPORTED SPAN

	*	_	Y Y Y Y	_	****	
Span	CPL	Deflection	2 x Load	Deflection	UDL	Deflection
m	kg	mm	kg	mm	kg/m	mm
2.0	1783.4	1	914.4	0.1	980.8	0.5
4.0	1703.4	6	903.6	0.5	487.5	3.9
6.0	1184.9	14	653.0	1.2	283.0	11.4
8.0	927.6	25	513.3	2.3	163.7	20.9
10.0	756.1	41	419.5	3.7	107.9	33.6
12.0	632.6	59	351.7	5.3	75.8	49.0
14.0	538.7	79	299.9	7.2	55.6	66.7
16.0	464.4	102	258.9	9.3	42.2	86.2
20.0	352.7	151	197.0	13.8	25.8	144.7

Find complete loading tables on SIXTY82.nl

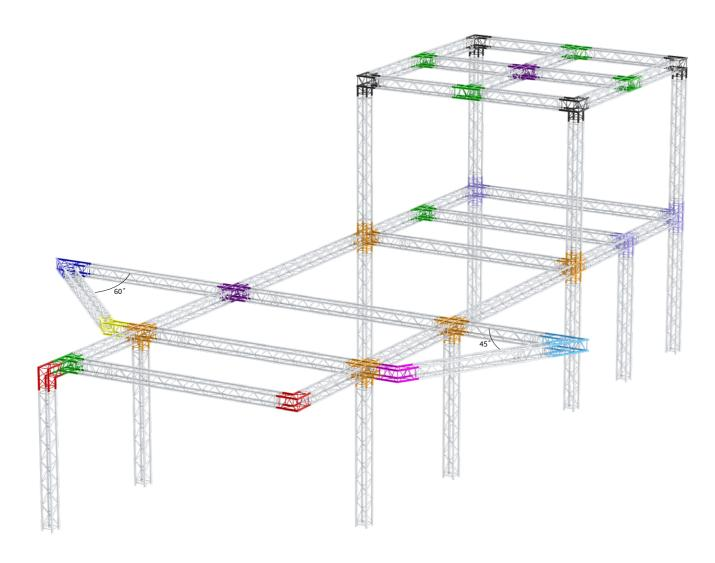
- Spans supported or suspended at both ends.
- Triangle trusses solely used apex-up, apex-down.
- $\bullet \ \ 2 \ chords \ truss \ to \ be \ placed \ upright \ or \ supported \ from \ top \ chord \ and \ loaded \ from \ bottom \ chord.$
- $\bullet \ \ {\it Truss spans can be assembled from elements of different length}.$
- Loading data is only applicable when trusses are solely assembled with TPM03/04 (42CrMo4) spigots.
- Interaction of bending moment and shear force considered.
- Self-weight of truss is already considered.
- Assembled truss structures need an individual structural calculation,
- please contact SIXTY82 or a structural engineer.
- Read the manual before use.
- Higher loading can be allowed depending on the truss configuration.




Corners Square

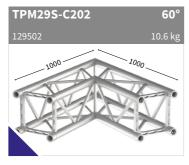






2way





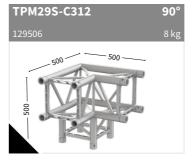
TPM29S-C203	90°
129503	5.9 kg
500 500	9







3way







TPM29**S**

4way





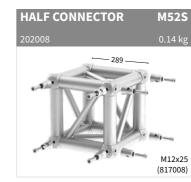
5way

BOX





BOX CORNER




((RFID))



11

Circle



TPM29**S CIRCLE PART**



10 SIXTY**82**





Sixty82 BV

Ampèrelaan 9 | 9207 AM Drachten | The Netherlands

+31 88 13 422 00

info@sixty82.nl

www.sixty82.nl

WE ARE THE INNOVATORS



MADE IN HOLLAND

WORLDWIDE PATENT